

Medical Aesthetics Industry Trends

Octane Aesthetics Tech Forum | January 2025 Erik Haines, Head of Guidepoint Qsight





We provide answers through reliable and consistent aesthetics industry data and analytics





We provide answers through reliable and consistent aesthetics industry data and analytics



Market View

Industry analytics platform

Sales Measurement

Real-time point-of-sale transactions

Practitioner Tracker

Survey-based insights from Aesthetics Practitioners

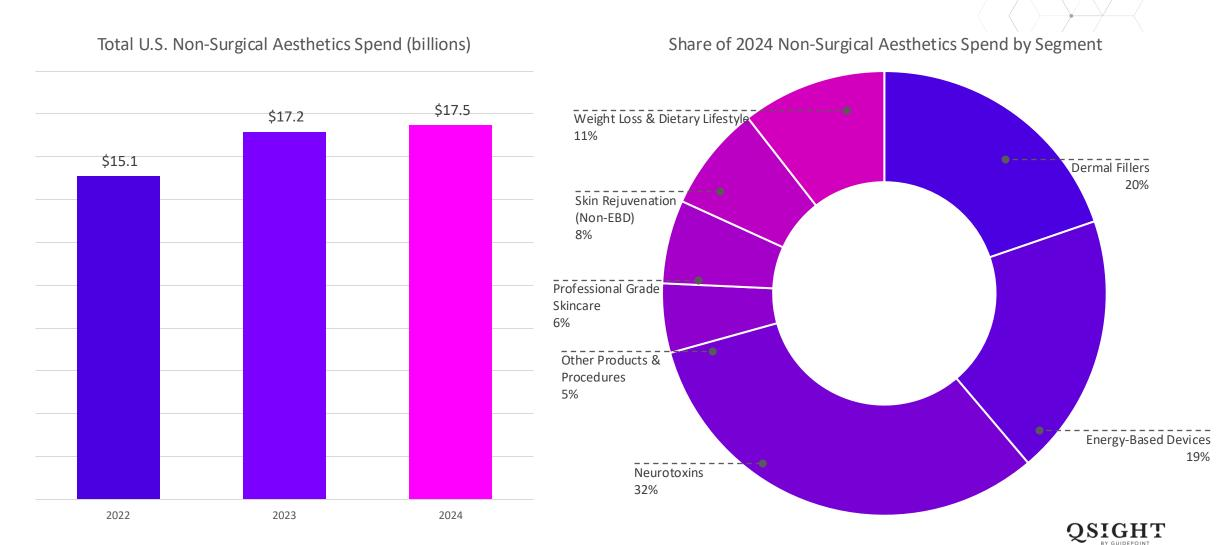
Prospector

Industry-first sales and prospecting tool



2024 **Aesthetics Industry Overview**

2024 Aesthetics Industry Overview



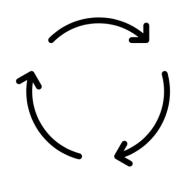
Source: Qsight Market View

2024 Aesthetics Industry Overview



Average spend per patient





Average patient retention





Average new patients acquired per practice

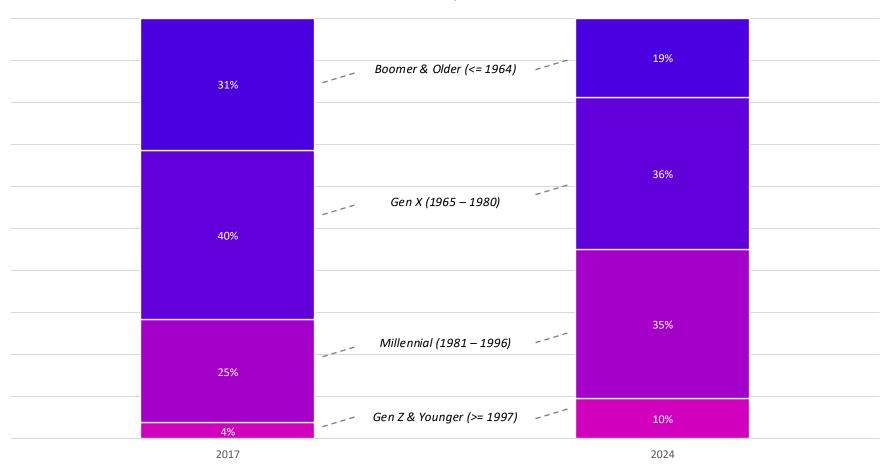
403

-13%



Gen Z's presence in the Aesthetics market continues to grow

Share of Aesthetics Patients by Generation, 2017 vs 2024

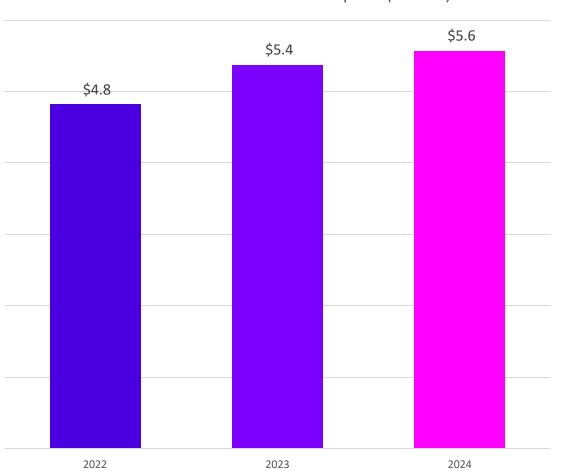




NEUROTOXINS

Neurotoxins Market Overview

Total U.S. Neurotoxins Patient Spend (billions)





Overall market growth

\$893 - 7%

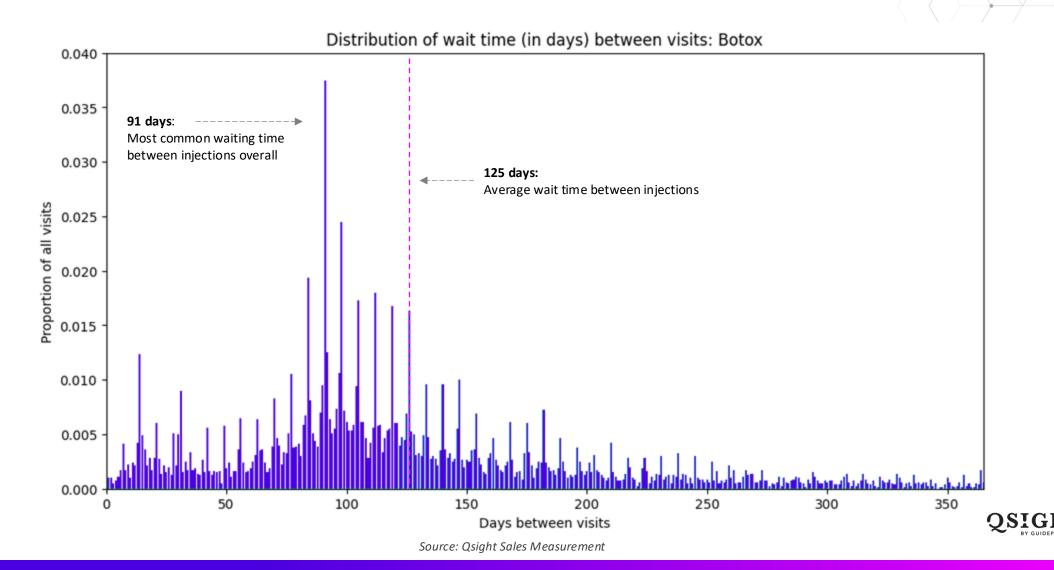
Average Spend per Patient

Daxxify

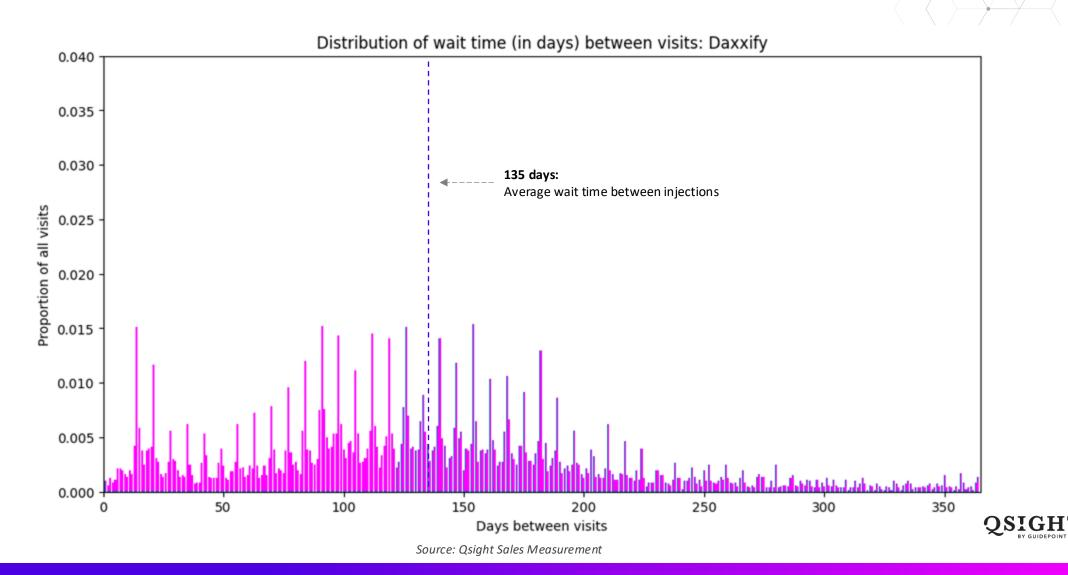
Best performing brand by market share growth



While the industry is generally agreed on injection intervals for legacy neurotoxin brands...



... there is not yet a consensus on the right injection interval for Daxxify

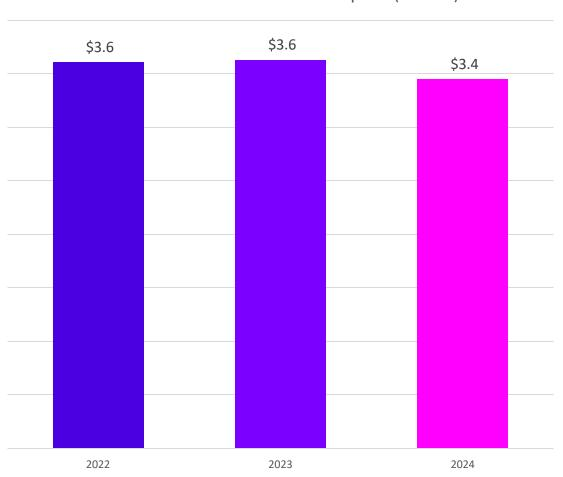


DERMAL FILLERS

Dermal Fillers Market Overview



Total U.S. Dermal Fillers Patient Spend (billions)



-5%

Overall market growth

\$1,437 - 6%

Average Spend per Patient

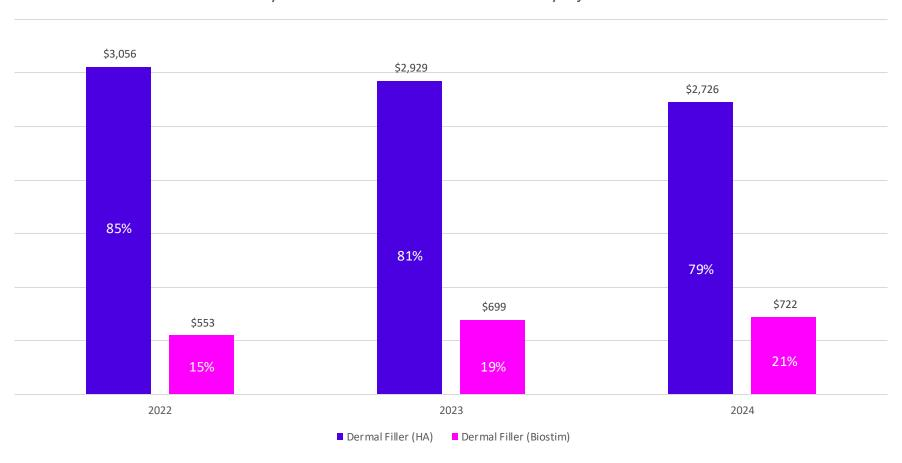
Biostimulatory Injectables

Best performing segment by growth in share of Dermal Filler spend



While Hyaluronic Acid fillers drove much of the decline, Biostimulatory Injectables continue to grow

Total U.S. Patient Spend (millions): Hyaluronic Acid Fillers vs Biostimulatory Injectables





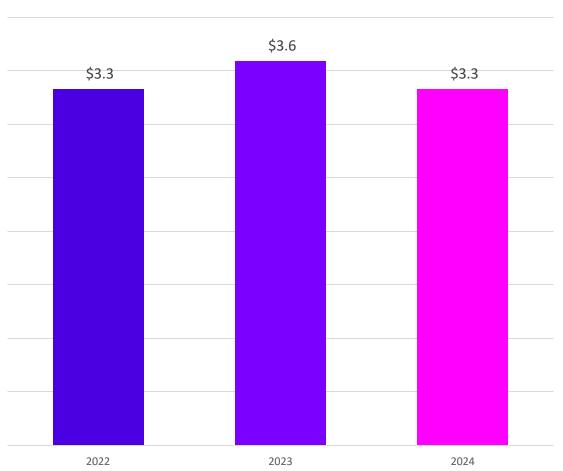
Source: Qsight Market View

ENERGY-BASED DEVICES

Energy-Based Devices Market Overview



Total U.S. Energy-Based Devices Patient Spend (billions)



-7%

Overall market growth

\$1,432 - 2%

Average Spend per Patient

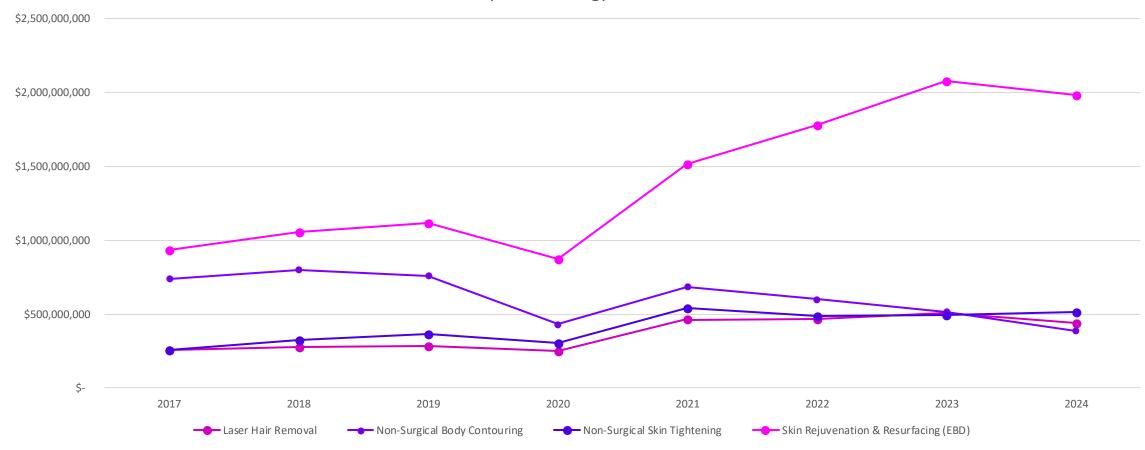
Skin Rejuvenation & Resurfacing

Best performing EBD segment by market share growth



Demand for Energy-Based Device procedures have changed over time

Total U.S. Patient Spend on Energy-Based Devices Procedures

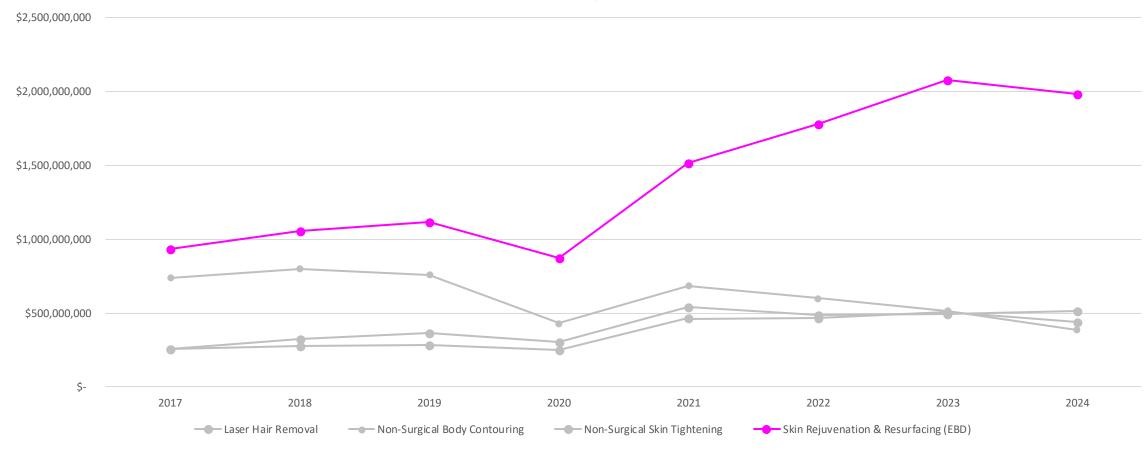




Source: Qsight Market View

While Skin Rejuvenation & Resurfacing spending has grown...

Total U.S. Patient Spend on Energy-Based Devices Procedures

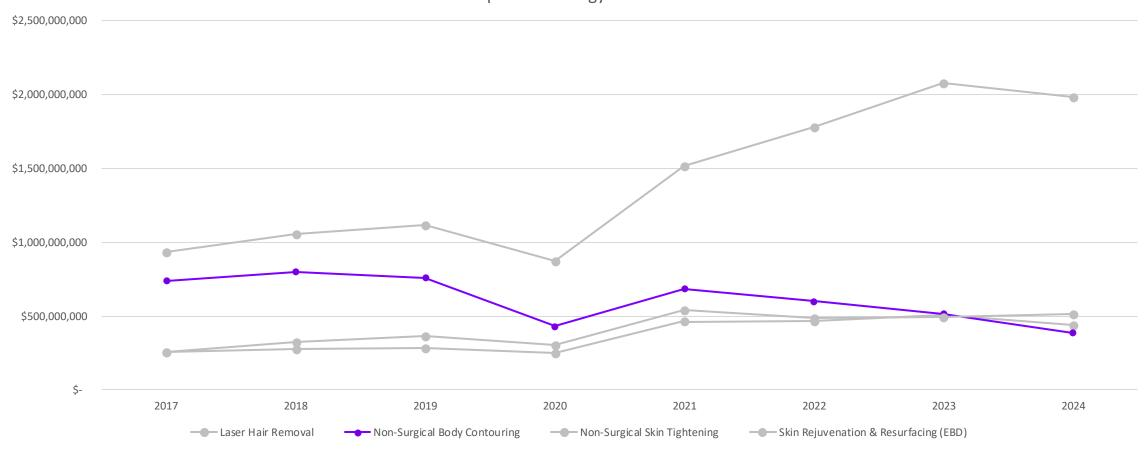




Source: Qsight Market View


... Non-Surgical Body Contouring spend is around half of what it was in 2019

Total U.S. Patient Spend on Energy-Based Devices Procedures

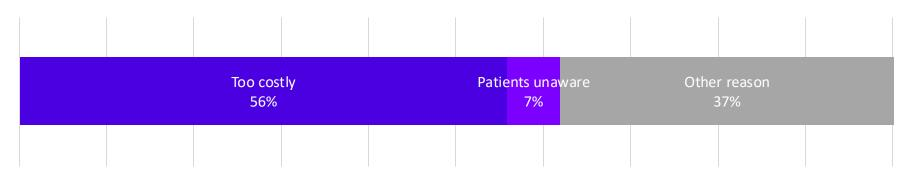




Procedure cost is the biggest obstacle for offering Body Contouring treatments



What's stopping patients from getting body contouring treatments?

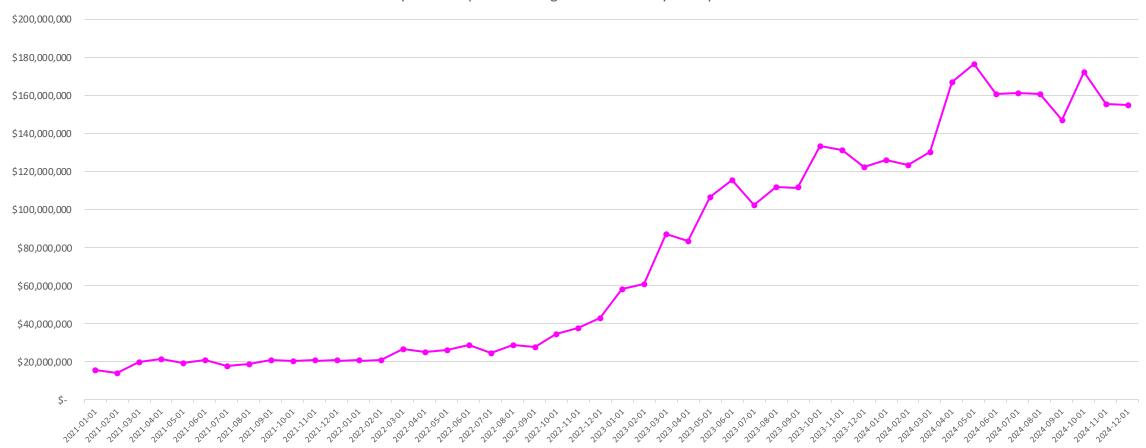




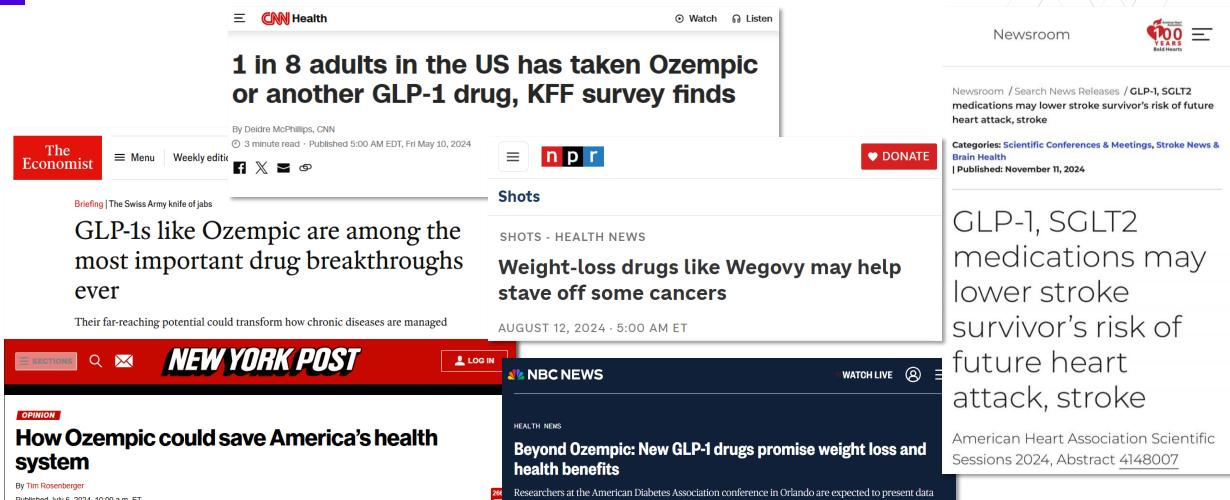
WEIGHT LOSS

Weight Loss spending at aesthetics practices continued to grow in 2024

Total U.S. Monthly Patient Spend on Weight Loss & Dietary Lifestyle at Aesthetic Practices



GLP-1s are establishing themselves among the most important drugs ever created



on 27 GLP-1 drugs in development. Others target a different hormone.

MedSpas are a critical channel making GLP-1s accessible to millions of Americans

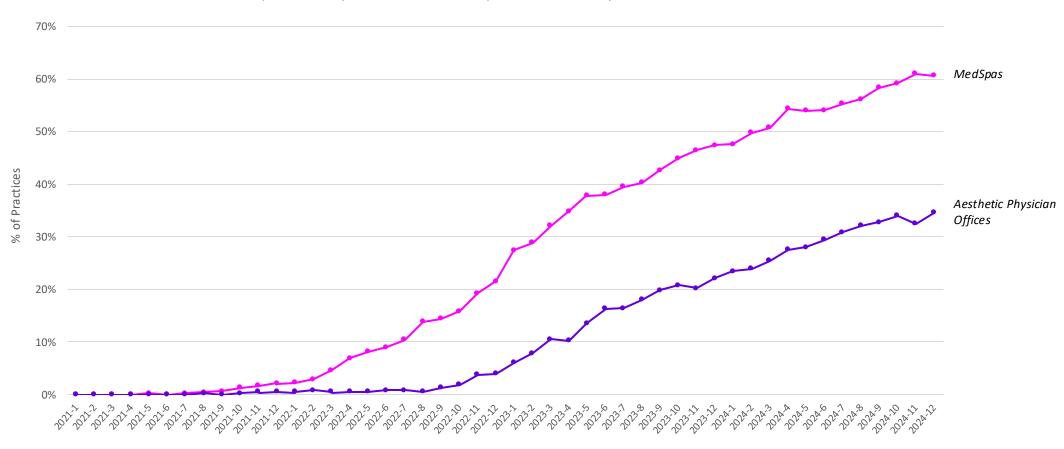
Price of GLP-1 Medications






GLP-1 drugs are now offered at 60% of MedSpas and 35% of Aesthetic Physician Offices in the U.S.

GLP-1 practice adoption over time, MedSpas & Aesthetic Physician Offices





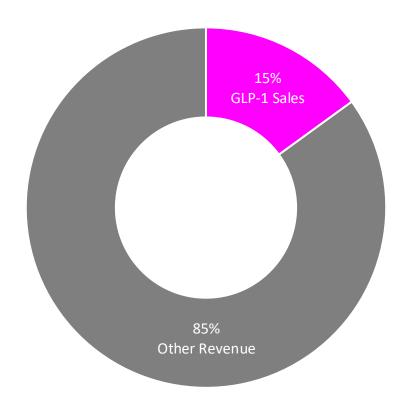
Around 40% of GLP-1 patients in 2024 were completely new customers to their practice





GLP-1 sales currently make up around 15% of monthly revenue at practices offering these drugs

Revenue Composition at practices offering GLP-1





Practices offering GLP-1 in 2024 experienced superior growth

Revenue at practices offering GLP-1 throughout 2024 grew by

+9%

on average

Revenue at practices that did not offer GLP-1 in 2024 fell by

-2%

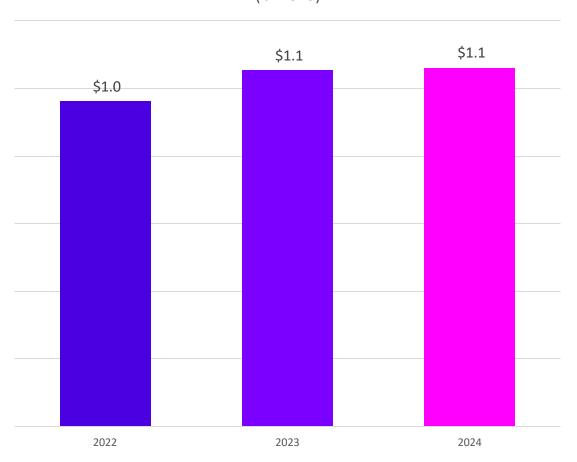
on average



PROFESSIONAL GRADE SKINCARE

Professional Grade Skincare Market Overview

Total U.S. Professional Grade Skincare Patient Spend (billions)



+1%

Overall market growth

\$313 - 4%

Average Spend per Patient

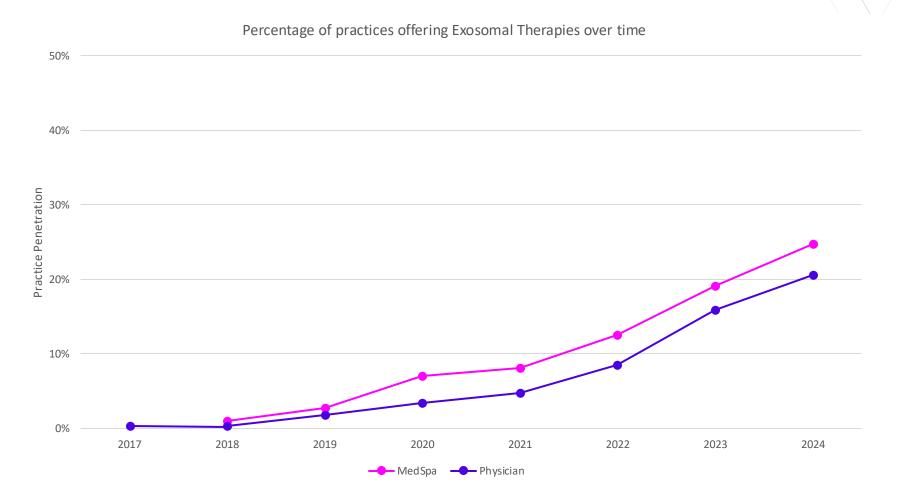
53%

of visits were exclusively for PGS purchases





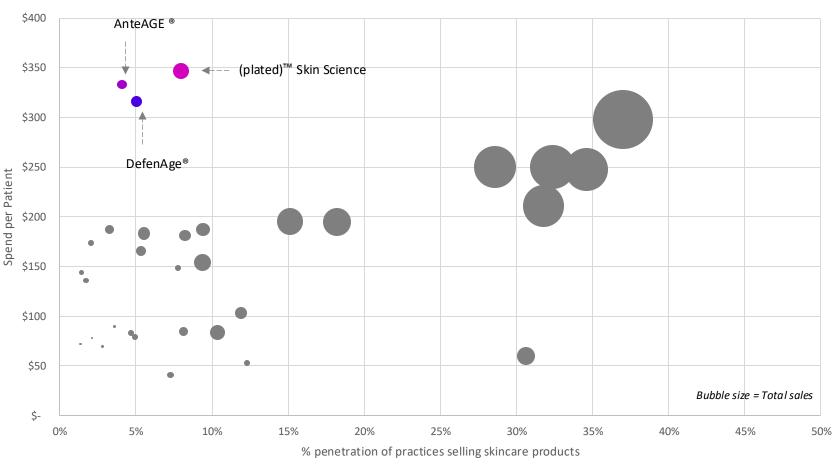
More and more practices are offering Exosomal Therapies





Customers pay more for regenerative skincare solutions







Source: Qsight Sales Measurement

Looking Ahead to 2025

We provide answers through reliable and consistent aesthetics industry data and analytics



Market View

Industry analytics platform

Sales Measurement

Real-time point-of-sale transactions

Practitioner Tracker

Survey-based insights from Aesthetics Practitioners

Prospector

Industry-first sales and prospecting tool



GET IN TOUCH

qsight-info@guidepoint.com